





Our passion for fishing is obvious ...

Our goal is to make every boat that goes out our door the best fishing platform it can be, in both design and construction, for our customers. We love to fish as much as anyone and we believe it shows in every boat we build.

EVERYONE AT PHOENIX HAS A PASSION FOR BASS FISHING

From our President, to our salesmen, to our craftsmen who build the boats, we all live to fish. Whether it is Bassmaster events and weekend tournaments or spending time fishing with our family and friends, we truly love the sport. This passion has shaped our lives and it has likewise brought about many of the fishing features that you see on the Phoenix today.




e.


MERCUR

Gary/Clouse, President, Phoenix Boats, Bassmaster Elite Series Pro



Better Materials. Better Craftsmanship. Better Boats.









C.

D.

At Phoenix, we buy the best raw materials and components available. High quality resins, knit-type fiberglass cloths (A and B), and Plexus brand adhesives to bond the stringer (C), Coosa Composite in our transom (D), and Trevira cloths for superior screw retention are the materials that make Phoenix different than others. Before you choose a boat, you owe it to yourself to compare the complete package of quality materials, craftsmanship, fishability and performance. We believe it will be hard to find a better choice!

A HIGH QUALITY BOAT CANNOT BE BUILT WITHOUT HIGH QUALITY MATERIALS.

21 PHY

A WHOLE NEW LEVEL OF PERFORMANCE & FISHABILITY

DAHOB

The deck layout includes a massive center storage box with built in rod storage to ensure anglers maximum efficiency on the water. We have included a day box in front of the driver's console to allow for quick access to your favorite baits. The all new driver's console and bow shroud have been designed to accommodate larger graphs flush mounted. All of these new features built on the foundation that Elite level anglers have come to know and trust equals the finest fishing platform available today.



New Fiberglass Bow Shroud



Stainless Steel Slam Latches

Day Box W/Drop in Tray

21 PH)



Thoroughbred Wheels Standard

21 PHX





and Two Time Angler of the Year Winner



IT TAKES PASSION TO PRODUCE THE FINEST FISHING PLATFORM AVAILABLE

The 20 PHX is based on the same platform of the 21 PHX that professional anglers trust to get them through the roughest of conditions. It offers the same deck layout as the larger platform with the massive center tackle storage box and incorporated center rod storage along with the day box built in to the front deck. The bow shroud is offset for better graph visibility and to accommodate larger flush mount units. All of these features combined with the shorter platform offer you the best in rough water ride and the ability to get you to the secret fishing spot a little quicker.



7

Dual Unit Dash Shroud



PHA


PERIODINE

Foam Lure Holder

Slam Latch on Step Up Console



20 PHX





BUILT TO RUN / DESIGNED TO FISH

The 19 PHX is based along the same platform and deck layout of the 20 and 21 PHX, that touring pros and weekend warriors have trusted to handle whatever nature has thrown at them. Utilizing the same slam style latches as the other PHX models and all of the same fishing features it is a truly a tournament platform on a smaller scale. The drivers console and cockpit are mirrored after the bigger models to give you plenty of space and comfort as you drive to the next honey hole.



Fiberglass Key Switch Shroud



Day Box W/Drop in Tray

Portside Rod Storage



19 PHX

611/4"

0

6

(3)

0

-

Dock Tie

Livewell

System

Recirculation

0

0

78 3/4"

STANDARD FEATURES

- All New Fiberglass Switch Shroud
- All New Fiberglass Bow Shroud
- Sliding Tackle System
- All Composite Construction
- Including Transom And Stringers
- Hydraulic Tilt Steering
- Custom Steering Wheel
- 10" Adjustable Jack Plate
- Trim At The Helm
- Hot Foot Throttle With Adjustable Slide
- Lowrance Live HDS 12 Flush In Console
- Lowrance Live HDS 9 Flush In Bow
- Lowrance NMEA Harness W/ Point 1 Antenna
- Lowrance 2-1 Active Image Transducer
- Lowrance Ethernet Cable
- Passenger Side Rod Box / Ramp • Recessed Trolling Motor Foot Pedal
- Auxiliary Power Outlet
- USB Power Outlet
- Passenger Grab Handle And Foot Rest/Brace Rod Buckles
- LED Courtesy Lights
- LED Compartment Lights
- Snake Light • Port Side Rod Organizer
- Stainless Phoenix Logo Package
- Console Storage Box W/ Cup Holders
- Slam Latch On Step Up Box Lid
- 1 Fold Down Seat / 1 Bike Seat And Power Pro Pole
- Custom Cover
- Day Box In Front Of Drivers Console W/ Drop In Tray
- Pro Tech Padded Deck
- Phoenix Culling System
- Phoenix Integrated Wiring System
- Under Seat Net Storage
- Drop In Rear Trays
- LED Navigation Lights
- Stainless Steel Lid Assist
- Minn Kota Fortrex 80 24v 45"
- 3 X 10 Battery Charger
- Livewell Recirculation System
- Livewell Pump Out System
- LED Livewell Lights
- Two 1100 GPH Auto Bilge Pumps
- Stainless Steel Pull Up Cleats
- Stainless Slam Latches
- Stainless Trim On Tool Holder

TRAILER

- Tandem Axle Trailer W/Disc Brakes
- Channel Frame
- Fulton F2 Jack and Winch
- Gator Hyde Finish
- Aluminum Step Pads
- Thoroughbred Wheels W/Radial Tires
- Ratchet Tie Downs
- Lazer Cut "Phoenix" Step Pads
- OEM Grade Vault Hybrid Lubrication System
- Bow Step Pads
- Swing Tongue
- Matching Spare
- LED Trailer Lights







BUILT FROM A CONTINUOUS PURSUIT OF EXCELLENCE

The 921 ELITE is a hybrid of all things desired by our anglers. From the speed of our Pro XP series to the fisherman friendly layout of our PHX series and the raised deck height of our 721 comes the ELITE. The industry changing bow area allows for large graphs to be flush mounted or multiple units to be stacked. We offer an all fiberglass bow insert for using the latest in forward looking sonar technology on standalone units. The ELITE series is designed around simplistic functionality to allow our anglers to be more efficient with their time on the water.



Dual Unit Dash Shroud






Built in Bow Lights

Fiberglass Dual Stock Shroud

921 Elite




MAX HP 200-250 HP LIVEWELL CAP 44 GAL.

920 Elite

THE PHOENIX 920 ELITE IS THE NEWEST EDITION TO THE PHOENIX LINEUP

The ALL NEW 920 ELITE comes from the same continued pursuit of excellence as her big brother the 921 ELITE. From the forward trim buttons that are large stomp units to the large tackle storage and day box configuration she is built to fish. Whether it is a simple day on the water with family and friends or the clock is ticking on game day.

ITTE.



Fiberglass Dual Unit Bow Shroud



Day Box W/Drop in Tray

Velocity Wheels Standard

PHOENIX



920 Elite



FISHERMEN-FRIENDLY LAYOUT ON THE BEST HANDLING HULL IN THE INDUSTRY

The 921 Pro XP is meticulously designed to give you the best fishing platform in the industry. Through the incorporation of the patented Diamond Vee hull design, we have produced the softest, driest, best handling hull design in the industry. The fishermen-friendly layout includes a rod storage rack capable of holding twelve 8' rods as well as spacious tackle storage. The performance and comfort are as big as the enormous front deck. The 921 Pro XP is the limousine of the bass boat world!



Stainless Tool Holder



21 Pin V

Rod Buckles

Removable Gimbal Mount

SPHOINES



LENGTH 21'6" BEAM 96"



and 2018 Bassmaster Elite Angler of the Year

BIG AND FAST HAVE NEVER TRULY BEEN ACHIEVED UNTIL NOW...

The Phoenix 920 Pro XP is the closest thing to perfection on the water today. It's as wide as the 921, and one foot shorter. It gives you the width, storage, and comfort that you expect in a big boat along with the speed, handling, and maneuverability of a 20-footer. Combine all of this with industry-best standard features such as stainless-steel hardware, integrated net storage, and the capability to flush-mount big screen electronics and you have a headturning, boat-passing, bass-catching machine!



Guide Seat




Sliding Tackle Storage System

Passenger Rod Ramp

PHOENIX



LENGTH 20'6" BEAM 96"



-RANDALL THARP, MLF Bass Pro Tour, Bassmaster Classic Qualifier

MAX HP 200-250 HP LIVEWELL CAP 44 GAL.

OUR WIDE BEAM CREATES A SPACIOUS CASTING DECK

At 19'8" with a 96" beam and wide front casting deck, this model is being talked about! Lowrance HDS 9 Live and HDS 7 Live with Active Image, tandem trailer with gatorhyde finish, are all standard! Couple this with a 225HP motor and you will have a great tournament rig!



Tackle Storage



Port Side Rod Storage


Under Seat Net Storage



76







PERFORMANCE, SPEED & FISHABILITY...

The model that anglers have come to know for over a decade as one of the finest fishing platforms in the industry. Featuring a larger console to be able to flush mount bigger graphs and a revolutionary new bow shroud design. The front deck is elevated to allow for better pitching and flipping making it a great bass catching machine.



Flush Mount Electronics





Center Storage Box

Tackle Storage

LENGTH 20' II" BEAM 96"



boat. It is the perfect balance of top end speed and agility for running backwaters along with length and dry ride for the big water we fish on the Elites." -GREG HACKNEY, Bassmaster Elite Series Tour, Bassmaster Classic Qualifier and 2014 Bassmaster Angler of the Year



GREAT FISHING PLATFORM AT AN AFFORDABLE PRICE

The Phoenix 819 Pro is one of the best values in the Phoenix family. A wide front deck and large rear deck make it a great fishing platform at an affordable price. 10" jackplate and custom wheels. Whether you fish tournaments or just love to fish, you can do it with this boat!



Tackle Storage



Flush Mount Electronics



SPHOENDX

112

Two Independent Fiberglass Livewells



819 Pro

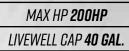
STANDARD FEATURES

- All Composite Construction
 Including Transom And Stringers
- Hydraulic Tilt Steering
- Custom Steering Wheel
- 10" Adjustable Jack Plate
- Trim At The Helm
- Hot Foot Throttle With Slide
- Lowrance Hook² 5 Flush In Console
- Lowrance Hook² 5x Flush In Bow
- Passenger Side Rod Box / Ramp
- Recessed Trolling Motor Foot Pedal
- Auxiliary Power Outlet
- USB Power Outlet
- Passenger Grab Handle And Foot Rest/Brace
- Rod Buckles
- Snake Light
- LED Courtesy Lights
- Port Side Rod Organizer
- 1 Fold Down Seat / 1 Bike Seat And Power Pro Pole
- Under Seat Net Storage
- Custom Cover
- LED Navigation Lights
- LED Compartment Lights
- Stainless Steel Lid Assist
- Minn Kota Max 70 Sc 24 V
- 2 X 10 Battery Charger
- Console Storage Box W/ Cup Holders
- LED Livewell Lights
- Livewell Recirculation System
- Livewell Pump Out System
- 1100 GPH Auto Bilge Pump
- Stainless Steel Pull Up Cleats
- Stainless Locking Latches
- Drop In Rear Storage Trays
- Tool Holder In Bow

TRAILER

- Tandem Axle Trailer W/Disc Brakes
- Channel Frame
- Gator Hyde Finish
- Aluminum Step Pads
- Custom Aluminum Wheels W/Radial Tires
- OEM Grade Vault Hybrid Lubrication System
- Swing Tongue
- Matching Spare
- LED Trailer Lights







REDEFINING THE 18' BASSBOAT

The 818 Pro takes our 18'6" platform to an entirely new level. Everything about it is bigger and better. From the larger console to the bigger tackle storage and on to the massive front deck the 818 Pro gives you all the comfort of a much bigger platform with the ease of use and agility in a powerful compact package.



Ruler in Center Storage Lid



No TO A 0

PEOENIX

Con the state

Tool Holder

Step Up Console Box



Aluminum Wheels Standard

818 Pro

STANDARD FEATURES


- All Composite Construction
 Including Transom And Stringers
- Hydraulic Tilt Steering
- Custom Steering Wheel
- 10" Adjustable Jack Plate
- Trim At The Helm
- Hot Foot Throttle With Slide
- Lowrance Hook² 5 Flush In Console
- Lowrance Hook² 5x Flush In Bow
- Passenger Side Rod Box / Ramp
- Recessed Trolling Motor Foot Pedal
- Auxiliary Power Outlet
- USB Power Outlet
- Passenger Grab Handle And Foot Rest/Brace
- Rod Buckles
- Snake Light
- LED Courtesy Lights
- Port Side Rod Organizer
- 1 Fold Down Seat / 1 Bike Seat And Power Pro Pole
- Under Seat Net Storage
- LED Navigation Lights
- LED Compartment Lights
- Stainless Steel Lid Assist
- Minn Kota Max 70 Sc 24 V
- 2 X 10 Battery Charger
- Console Storage Box W/ Cup Holders
- LED Livewell Lights
- Livewell Recirculation System
- Livewell Pump Out System
- 1100 GPH Auto Bilge Pump
- Stainless Steel Pull Up Cleats Stainless Locking Latches

TRAILER

- Single Axle Trailer W/Disc Brakes
- Channel Frame
- Gator Hyde Finish
- Aluminum Step Pads
- Custom Aluminum Wheels W/Radial Tires
- OEM Grade Vault Hybrid Lubrication System
- Swing Tongue
- Matching Spare
- LED Trailer Lights

POPULAR OPTIONS

• Custom Cover







THE ALL NEW 518 PRO IS DESIGNED FOR THE AVID ANGLER IN ALL OF US.

10

Offering a lot of the same standard features as the rest of the Phoenix line but in an unheard of value. From the fiberglass storage boxes to the stainless steel latches and the full Tournament Style Livewell system, we have created a model that surpasses all others in its class. Standard with the fully enclosed drivers console, under-seat net storage, and Hydraulic Tilt Steering the 518 Pro gives you more bang for your buck than its competition.



Flush Mounted Electronics



PEOENTS

Insulated Cooler

Center Tackle Storage

518 Pro



518 Pro

STANDARD FEATURES

- All Composite Construction
 Including Transom And Stringers
- Hydraulic Tilt Steering
- Custom Steering Wheel
- 6" Adjustable Jack Plate
- Trim At The Helm
- Hot Foot Throttle With Slide
- Lowrance Hook² 5 Flush In Console
- Lowrance Hook² 5x Flush In Bow
- Passenger Side Rod Box / Ramp
- Recessed Trolling Motor Foot Pedal
- Auxiliary Power Outlet
- USB Power Outlet
- Passenger Grab Handle And Foot Rest/Brace
- Rod Buckles
- LED Courtesy Light
 2 Bike Seats and Fixed Seat Posts
- Under Seat Net Storage
- LED Navigation Lights
- LED Compartment Lights
- Stainless Steel Lid Assist
- Minn Kota Max 70 Sc 24 V
- 2 X 6 Battery Charger
- Livewell Recirculation System
 Livewell Pump Out System
- 1100 GPH Auto Bilge Pump
- Stainless Steel Pull Up Cleats
- Stainless Locking Latches

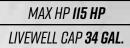
TRAILER

- Single Axle Trailer W/Disc Brakes
- Channel Frame
- Gator Hyde Finish
- Aluminum Step Pads
- Custom Aluminum Wheels W/Radial Tires
- OEM Grade Vault Hybrid Lubrication System
- Swing Tongue
- Matching Spare
- LED Trailer Lights





FUEL CAPACITY **24 GAL** WEIGHT (APPROX) 1500 LBS



BUILD YOUR SPHOENIX

	Sto	210 00 00 00 00 00 00 00 00 00 00 00 00 0	ð,	210	2 ^{,0} ,
LOWRANCE	5	8	12	0	2,00
Lowrance HOOK ² 5X Splitshot at Bow	S	S			
Lowrance HOOK ² 5 Splitshot at Console	S	S			
Lowrance HOOK ² 5 Splitshot at Bow	•	•			
Lowrance HOOK ² 7 Splitshot at Console	•	•	S		
Lowrance HOOK ² 7 Splitshot at Bow	•	•	S		
Lowrance HOOK ² 9 Splitshot Exchange at Console	•	•	•		
Lowrance HOOK ² 9 Splitshot Exchange at Bow	•	•	•		2
Lowrance Elite 7 Ti2 Exch at Console	•	•	•		
Lowrance Elite 7 Ti2 Exch at Bow	٠	•	•		
Lowrance Elite 9 Ti2 Exch at Console	•	•	•		
Lowrance Elite 9 Ti2 Exch at Bow	٠	•	•		
Lowrance Elite 12 Ti2 Exch at Console	•	•	•		
Lowrance Elite 12 Ti2 Exch at Bow	٠	•	•	•	•
Lowrance HDS 7 LIVE Exch at Console	•	•	•		
Lowrance HDS 7 LIVE Exch at Bow	•	•	•	S	
Lowrance HDS 9 LIVE Exch at Console	•	•	•	S	
Lowrance HDS 9 LIVE Exch at Bow	•	•	•	•	S
Lowrance HDS 12 LIVE Exch at Console	•	•	•	٠	S
Lowrance HDS 12 LIVE Exch at Bow	•	•	•	•	•
Lowrance HDS 16 LIVE Exch at Console	•	•	•	٠	•
Lowrance HDS 16 LIVE Exch at Bow	•	•	•	•	•
Lowrance 3D Structure Scan Module	•	•	•	٠	•
Lowrance Active Imaging 2-in-1 Transducer	•	•	•	S	S
Lowrance Active Imaging 3-in-1 Transducer for TM	•	•	•	•	•
Lowrance HDI Trolling Motor Transducer	•	•	•	•	•
Lowrance WM-3 Sirius XM Weather	•	•	•	٠	٠
Lowrance Sonic Hub w/ Bluetooth Adapter	•	•	•	•	•
NMEA harness	•	•	•	S	S
Ethernet Cable	•	•	•	S	S
Point 1 Antenna	•	•	•	S	S
Yamaha / Evinrude NMEA 2000 Engine Interface	•	•	•	•	•
Lowrance Livewell Temp Probes	•	٠	•	٠	٠
BATTERY CHARGERS					

	BATTERY CHARGERS
• •	MK 220 •
• • • • •	MK 330 •
• • • • •	MK 330 PC •
• • • • •	MK 460 PC •
S	Sportsman Series 2 x 6 Amp S
• \$	Sportsman Series 2 x 10 Amp •
• • S S S	Sportsman Series 3 x 10 Amp •
• • • • •	Sportsman Series 4 x 10 Amp •
• • • • •	Professional Series 3 x 15 Amp •
• • • • •	Professional Series 4 x 15 Amp •
• • • • •	iggyback Removable Charging System •

3612

							920 92	\$	
			R	2 e	\$		R	2 22 22 22 22 22 22 22 22 22 22 22 22 2	t.
	Sto.	20	8°	0,0,0,0	20,00 to	13	st.	\$ ²	S.
GARMIN	Ser Ser	~~~~~~~~~~~~~~~~~~~~~~~~~~~~~~~~~~~~~~	12	50	2	030	8	20	
Garmin ECHOMAP Plus 73sv CHO Exch at Console	•	٠	•						
Garmin ECHOMAP Plus 73sv CHO Exch at Bow	•	٠	٠						
Garmin ECHOMAP Plus 93sv CHO Exch at Console	•	•	•	•		•	•		
Garmin ECHOMAP Plus 93sv CHO Exch at Bow	•	٠	٠	•		٠			
Garmin ECHOMAP Ultra 106sv CHO Exch at Console	•	•	•	•	•	•	•	•	
Garmin ECHOMAP Ultra 106sv CHO Exch at Bow	•	٠	٠	•	٠	٠	•	٠	
Garmin ECHOMAP Ultra 126sv CHO Exch at Console	•	•	•	•	•	•	•	•	
Garmin ECHOMAP Ultra 126sv CHO Exch at Bow	•	٠	٠	•	٠	٠	•	٠	
Garmin GPSMAP 1042 XSV CHO Exch at Console	٠	•	•	•	•	•	•	•	
Garmin GPSMAP 1042 XSV CHO Exch at Bow	•	٠	٠	•	٠	٠	•	•	
Garmin GPSMAP 1242 XSV CHO Exch at Console	•	•	٠	•	•	•	•	•	
Garmin GPSMAP 1242 XSV CHO Exch at Bow	•	٠	٠	•	٠	٠	•	٠	
Garmin GPSMAP 1242 XSV Touch CHO Exch at Console	•	•	•	•	•	•	•	•	
Garmin GPSMAP 1242 XSV Touch CHO Exch at Bow	•	•	٠	•	•	•	•	•	
Garmin GPSMAP 7607 XSV CHO Exch at Console	•	•	•						
Garmin GPSMAP 7607 XSV CHO Exch at Bow	•	•	•	•		•			
Garmin GPSMAP 7608 XSV CHO Exch at Console	•	•	•	•	•	•	•	•	
Garmin GPSMAP 7608 XSV CHO Exch at Bow	•	٠	٠	•	•	٠	•	•	
Garmin GPSMAP 8610 XSV CHO Exch at Console	•	•	•	•	•	•	•	•	
Garmin GPSMAP 8610 XSV CHO Exch at Bow	•	٠	٠	•	٠	٠	•	٠	
Garmin GPSMAP 8612 XSV CHO Exch at Console	•	•	•	•	•	•	•	•	
Garmin GPSMAP 8612 XSV CHO Exch at Bow	•	٠	٠	•	٠	٠	•	٠	
Garmin GPSMAP 8616 XSV CHO Exch at Console	•	•	٠	•	•	•	•	•	
Garmin GPSMAP 8616 XSV CHO Exch at Bow	•	٠	٠	•	٠	٠	•	•	
Garmin GT - 30 Transom Mount and GT - 8 In Hull Transducer Combo	•	•	•	•	•	•	•	•	
Garmin GT - 30 Transom Mount and GT - 15 In Hull Transducer Combo	•	•	•	•	•	•	•	•	
Garmin GT - 52 Trolling Motor Mount Transducer	•	•	•	•	•	•	•	•	
Garmin GT - 54 UHD Trolling Motor						•			
Mount Transducer Garmin Panoptix LiveScope TM Transducer and	•	•	•	•	•	•	•	-	
System w/ ext cable	•	•	•	•	•	•	•	•	
Garmin LiveScope LVS 12 Transducer	•	•	٠	•	٠	•	•	•	
Garmin Ethernet Expansion Port	•	•	•	•	•	•	•	•	
Garmin Ethernet Cable	•	•	٠	•	•	•	•	•	
Garmin NMEA Harness	•	•	•	•	•	•	•	•	

Build your Phoenix online at	
hoenixbassboats.co	m

p

								4	0		
		210	1004		x0.00	4	22	20, 25, 04 20, 25, 15, 10	e ti		
MINN KOTA	3700	2. A	^ ?`	20	2	ૼૢૺૺૺ	Sel .	, , , , , , ,			
Minn Kota Max 70 SC 24V	S	S	•	~	•						
Minn Kota Max 70 24V	•	•									
Minn Kota Fortrex 80 24v 45"	•	•	S	S	S						
Minn Kota Fortrex 80 24v 45" US	•	•	•	•	•						
Minn Kota Fortrex 80 24v 52"	•	•	•	•	•						
Minn Kota Fortrex 80 24v 52" US	•	•	•	•	•						
Minn Kota Fortrex 112 36v 45"		•	•	•	•	S	S	S			
Minn Kota Fortrex 112 36v 45" US	•	•	•	•	•	•	•	•			
Minn Kota Fortrex 112 36v 52"	•	•	•	•	•	•	•	•			
Minn Kota Fortrex 112 36v 52" US	•	•	•	•	•	•	•	•			
Minn Kota Fortrex 80 24v 45" MDI	•	•	•	•	•		-	-			
Minn Kota Fortrex 80 24v 52" MDI	•	•	•	•	•						
Minn Kota Fortrex 112 36v 45" MDI	•	•	•	•	•		•	•			
Minn Kota Fortrex 112 36v 52" MDI	•	•	•	•	•	•	•	•			
Minn Kota Ultrex 80 24v 45"	•	•	•	•	•	-	-				
Minn Kota Ultrex 80 24v 52"	•	•	•	•	•						
Minn Kota Ultrex 112 36v 45"	•	•	•	•	•	•	•	•			
Minn Kota Ultrex 112 36v 52"	•	•	•	•	•	•	•	•			
Minn Kota Ultrex 80 24v 45" Link	•	•	•	•	•	-		_			
Minn Kota Ultrex 80 24v 52" Link	•	•	•	•	•						
Minn Kota Ultrex 112 36v 45" Link	•	•	•	•	•	•	•	•			
Minn Kota Ultrex 112 36v 52" Link	•	•	•	•	•	•	•	•			
Minn Kota Ultrex 80 24v 45" MDI	•	•	•	•	•					1	
Minn Kota Ultrex 80 24v 52" MDI	•	•	•	•	•						
Minn Kota Ultrex 112 36v 45" MDI	•	•	•	•	•	•	•	•			
Minn Kota Ultrex 112 36v 52" MDI	•	•	•	•	•	•	•	•			
Minn Kota Ultrex 80 24v 45" Link MDI	•	•	•	•	•						
Minn Kota Ultrex 80 24v 52" Link MDI	•	•	•	•	•						
Minn Kota Ultrex 112 36v 45" Link MD	•	•	•	•	•	•	•	•			ľ
Minn Kota Ultrex 112 36v 52" Link MDI	•	•	•	•	•	•	•	•			
and the second											
GARMIN											
Garmin Force - 50" 24V - 36V	•	•	•	٠	٠	•	•	•			
100000000000000000000000000000000000000											
LOWRANCE											
Lowrance Ghost - 47" 24V - 36V	•	•	•	٠	٠	٠	٠	•			
				1							
MOTOR GUIDE											

	1.
• •	
• • • • •	•
• • • • •	· ·
• • • • •	•
• • • • •	
• • • • •	• • • •
• • • • •	• • • •
• • • • •	• • • •
• • • • •	• • • •

						0									0
	~	0, 0, 0, 0, 0, 0, 0, 0, 0, 0, 0, 0, 0, 0	.9		~	, 4 , 0 , , , , , , , , , , , , , , , , , ,					0	2.9			20 25 25 05 24 13 25 05
رە ا	N.	oro	x0+	tz.	St.	م ^ر کې			oto.	~N.	orot	010 -	t,	St.	St. 1
8 × 8	12	0	2	000	000	20	HUMMINBIRD	5	2	12	· ~	2	St.	320	201
S							Humminbird G2 Helix 5 Chirp GPS Exch at Console								
3							Humminbird G2 Helix 5 Chirp GPS Exch at Bow	•	•						
,							Humminbird G2 Helix 5 Chirp DI Exch at Console	•	•						
	S						Humminbird G2 Helix 5 Chirp DI Exch at Bow	•	•						2
	S						Humminbird G2 Helix 5 Chirp SI Exch at Console	•	•						
	•						Humminbird G2 Helix 5 Chirp SI Exch at Bow	•	•						
							Humminbird G3N Helix 7 Chirp GPS Exch at Console	•	•	•	F		-		
	•						Humminbird G3N Helix 7 Chirp GPS Exch at Bow	•	•	•	•		•		
,	•						Humminbird G3N Helix 7 Chirp DI Exch at Console	•	•	•					
	•			C.			Humminbird G3N Helix 7 Chirp DI Exch at Bow	•	•	•	•		•		
	•						Humminbird G3N Helix 7 Chirp SI Exch at Console	•	•	•	•		•	•	
	•		01				Humminbird G3N Helix 7 Chirp SI Exch at Bow	•	•	•	•		•		
	•						Humminbird G4N Helix 8 Chirp GPS Exch at Console	•	•	•	•		•	•	
	•	•	•	•			Humminbird G4N Helix 8 Chirp GPS Exch at Bow	•	•	•	•		•		
	•						Humminbird G4N Helix 8 Chirp DI Exch at Console	•	•	•	•		•	•	14
	•	S		S			Humminbird G4N Helix 8 Chirp DI Exch at Bow	•	•	•	٠		٠		
	•	S		S	S		Humminbird G4N Helix 8 Chirp SI Exch at Console	•	•	•	•		•	•	
	•	•	S	•	S	S	Humminbird G4N Helix 8 Chirp SI Exch at Bow	•	•	•	•		•		
	•	•	S	٠	X	S	Humminbird G4N Helix 9 Chirp GPS Exch at Console	•	•	•	•		•		
	•	•	•	•	•	•	Humminbird G4N Helix 9 Chirp GPS Exch at Bow	•	•	•	•	•	•	•	•
	•	•	•	٠	•	•	Humminbird G4N Helix 9 Chirp MEGA DI Exch at Console	•	•	•	•	•	•	•	•
	•	•	•	•	•	•	Humminbird G4N Helix 9 Chirp MEGA DI Exch at Bow	•	•	•	•	•	•	•	•
	•	•	•	٠	•	•	Humminbird G4N Helix 9 Chirp MEGA SI Exch at Console	•	•	•	•	•	•	•	•
	•	S	S	S	S	S	Humminbird G4N Helix 9 Chirp MEGA SI Exch at Bow	•	•	•	•	•	•	٠	•
	•	•	•	•	•	•	Humminbird G4N Helix 10 Chirp GPS Exch at Console	•	•	•	•	•	•	•	•
	•	•	•	•	•	•	Humminbird G4N Helix 10 Chirp GPS Exch at Bow	•	•	•	•	•	•	•	•
	•	•	•	•	•	•	Humminbird G4N Helix 10 Chirp MEGA DI Exch at Console	•	•	•	•	•	•	•	•
	•	•	•	٠	٠	•	Humminbird G4N Helix 10 Chirp MEGA DI Exch at Bow	•	•	•	•	•	•	•	•
	•	•	•	•	•	•	Humminbird G4N Helix 10 Chirp MEGA SI Exch at Console	•	•	•	•	•	•	•	•
	•	S	S	S	S	S	Humminbird G4N Helix 10 Chirp MEGA SI Exch at Bow	•	•	•	•	•	•	٠	•
	•	S	S	S	S	S	Humminbird SOLIX G3 10 Chirp MEGA SI GPS Exch at Console	•	•	•	•	•	•	•	•
	•	S	S	S	S	S	Humminbird SOLIX G3 10 Chirp MEGA SI GPS Exch at Bow	•	•	•	•	•	•	٠	•
	•	•	•	•	•	•	Humminbird SOLIX G3 12 Chirp MEGA SI GPS Exch at Console	•	•	•	•	•	•	•	•
	•	•	•	٠	•	•	Humminbird SOLIX G3 12 Chirp MEGA SI GPS Exch at Bow	•	•	•	•	•	•	٠	•
						1	Humminbird SOLIX G3 15 Chirp MEGA SI GPS Exch at Console	•	•	•	•	•	•	•	•
							Humminbird SOLIX G3 15 Chirp MEGA SI GPS Exch at Bow	•	•	•	•	•	٠	٠	•
							Humminbird 360 Bow Mount	•	•	•	•	•	•	•	•
	•	•	•				Humminbird 360 Transom Mount	•	•	•	•	•	•	•	•
	•	•	•				Humminbird AS GPS HS	•	•	•	•	•	•	•	•
	•	•	•	•	•	•	Ethernet Expansion AS ETH5PXG	•	•	•	•	•	•	٠	•
							Ethernet Link Cable w/ adapter	•	•	•	•	•	•	•	•
							Humminbird SOLIX G2 15 Chirp MEGA SI GPS Exch at Bow	•	•	•	•	•	•	٠	•
	S	S	S				Humminbird SOLIX G2 MEGA DI Trolling Motor Transducer	•	•	•	٠	•	•	•	•
	•	•	•	S	S	S	Humminbird SOLIX G2 MEGA DI Transom Mount Transducer	•	•	•	•	•	•	٠	•
	•	•	•	J	J	J	Humminbird 360 Bow Mount	•	•	•	•	•	•	٠	•
	•	•	•	•	•	•	Humminbird 360 Transom Mount	•	•	•	٠	•	•	٠	•
	•	•	•	•	•	•	Humminbird AS GPS HS	•	•	•	•	•	•	٠	•
						1	Ethernet Expansion AS ETH5PXG	•	•	•	٠	•	•	٠	•
							Ethernet Link Cable w/ adapter	1					_		

BUILD YOUR SEPTORNE

\$					
200 ⁴ 11 ¹⁰ 04 200 ² 01 ¹ 04 • •				010 Ker 5	D
		Sye	20	No.	24
30. 201	TRAILER OPTIONS	Ser Ser	800	12	•
• •	Spare Aluminum Wheel w/ Radial Tire	S	S	S	1
• •	Aluminum Wheel w/ Black Lug Nuts	S	S	S	!
• •	Velocity Wheel Upgrade	•	•	•	
• •	Thoroughbred Wheel Upgrade w/ Colored Inserts	•	•	•	
	18" Matte Black Rampage Wheel Package	•	•	•	
	18" Chrome Warrior Wheel Package	•	•	•	
• •	Disc Brakes On Rear Axle	S	S	S	1
• •	Channel Frame	S	S	S	1
• •	Tube Frame	•	•	•	,
	Galvanized Frame	•	•	•	
	Aluminum Trailer Upgrade	•	•	•	,
• •	Tandem Axle Upgrade / S on 819	•	•	S	!
S S	Swing Tongue	S	S	S	
• •	Phoenix Lazer Cut Step Pads	•	•	S	ļ
• •	Bow Steps	•	•	S	1
• •	Trick Step Bow Step	•	•	•	
• \$	Extra Large Bow step on Starboard Side Only	•	•	•	,
• •	Swing Out Spare Tire Carrier Mount	•	•	•	,
• •	Ratchet Tie Downs	•	•	S	1
• •	Fiberglass Fender Upgrade			•	
• •	Stainless Steel Fenders (Warrior)	•	•	•	•
• •	Stainless Steel Fenders (Tandem)	•	•	•	
• •	Stainless Steel Fenders (Single) / on 819	•	•		
• •	Dual Disc Upgrade	•	•	•	1
• •	Gator Hyde Coating (Black)	S	S	S	1
• •	Paint on top of Gator Hyde Finish	•	•	•	,
S S	Trailer Shocks (Tandem)	•	•	•	,
• •	Trailer Shocks (Single) / on 819	•	•		
• •	Rigid Backup Light Kit	•	•	•	,
	Fulton F2 Jack and Winch Upgrade	•	•	•	!
• •	Black Fulton F2 Jack and Winch Upgrade	•	•	•	ľ
• •					
• •					
S S					
S S					
S S					



JACK PLATES

				~				4	,e
			22 00 00 A	, 4	; t		2	· · · · · · · · · · · · · · · · · · ·	. K
		0,00,00 0,00,00	8	2	9 ⁴⁰ 9	AT C	St.	9 ¹	i i
ELECTRONICS	Ś	<u></u>	~?~	0	<u>~</u>	ઝે	ઝે	<u>v</u>	
Ram Mount	•	•	•	٠	•	•	•	•	
Dual Unit Dash Mount Shroud	٠	•	•	•	•	•	•	•	
Stacked Bow Mount Shroud			•		•		•	•	
Fiberglass Stacked Bow Mount Shroud					•		•	•	
Gimbal Mount for Dash	•	•	•	•	•	•	•	•	
Removable Gimbal Mount over TM Recess	٠	•		•		•			
Gimbal Mount on Bow Shroud	•	•	•	٠	•	•	•	•	
Transducershield Mounting Bracket	٠	•	•	•	•	•	•	•	
POWER POLES									
Black Blade Series 8' Power Pole	•	•	•	•	•	•	•	•	
Color Upgrade to Blue / Red / White / Lime / Silver 8' Blade	•	•	•	•	•	•	•	•	
Blade Series 10' Power Pole in any color	•	•	•		•	•	•	•	
				•	•				
Installation fee for Pole and running hydraulic lines	•	•	•	•	•	•	•	•	
Wireless Bow Foot Switch	•	•	•	٠	•	•	•	•	
All Poles to come with Lanyard and									
dash switch standard				_					
Travel Cover for 8' Power Pole	•	•	•	•	•	•	•	•	
TALON SHALLOW WATER ANCHOR									
8' Talon in Red, Blue, Black, Silver, or White	•	•	•	•	•	•	•	•	
10' Talon in Red, Blue, Black, Silver, or White	•	•	•	•	•	•	•	•	
12' Talon in Red, Blue, Black, Silver, or White	•	•	•	•	•	•	•	•	
15' Talon in Black or Silver	•	•	•	•	•	•	•	•	
Installation fee for Pole and running electrical connection	•	•	•	•	•	•	•	•	
Talon Jackplate Adapter Bracket	•	•	•	•	•	•	•	•	
Talon Tilt Bracket	•	•	•	•	•	•	•	•	
Talon Wireless Foot Switch	•	•	•	•	•	•	•	•	
Dual Talon Lanyard Style Remote	•	•	•	•	•	•	•	•	
Cover for 8', 10' or 12' Talon	•	•	•	•	•	•	•	•	
Cover for 15' Talon	٠	•	•	•	•	•	•	•	
UPHOLSTERY									
Exchange Bike Seat/Pro Pole for Fold Seat	•	•	•	•	•	•	•	•	
Exchange Fold Seat for Bike Seat/Pro Pole	•	•	•	•	•	•	•	•	

Exchange Bike Seat/Pro Pole for Fold Seat	•	•	•	•	•	•	•	•
Exchange Fold Seat for Bike Seat/Pro Pole	•	•	•	•	•	•	•	•
Heated Driver and Passenger Seats	•	•	•	•	•	•	•	•
Bench Seat Center Section	•	٠	•	٠	٠	•	٠	•
Dual Elevation Drivers Seat Exchange	•	•	•	•	•	•	•	•
Guide Seat	•	•	•	•	٠	•	•	•

Build your Phoenix online at phoenixbassboats.com



Optional Built in Bow Lights

Optional Trick Step Bow Step

BUILD YOUR SPHOEN





OPHO INIA

For more information on our First Flight Reward program visit www.phoenixfirstflight.com

Find your local Phoenix dealer at phoenixbassboats.com

f 🗹 🞯 / Phoenix Bass Boats

© 2021 Copyright Phoenix Boats® Phoenix Boats® may introduce new colors, fabrics, styling and options throughout the year. Specifications and models shown are subject to change without notice. Some boats in this catalog contain optional equipment.

730 Industrial Drive, Winchester, TN 37398 | 931.967.7210